#### MINNESOTA POLLUTION CONTROL AGENCY

## FY 2022-23 Budget Recommendations

Laura Bishop | Commissioner, MPCA | February 2, 2021



#### **Our mission**

# Protect and improve the environment and human health

## **COVID Recovery Budget Recommendations**

Recover from the pandemic by focusing on those hit hardest, especially:

- Providing business assistance
- Helping families hit hardest
- Getting schools up and running



## **MPCA** Priorities

Keeping PFAS out of our drinking water and environment

Preparing Minnesota for extreme weather Protecting Minnesotans from air toxics Governor's Budget Recommendations FY 2022 -2023 Biennial Budget

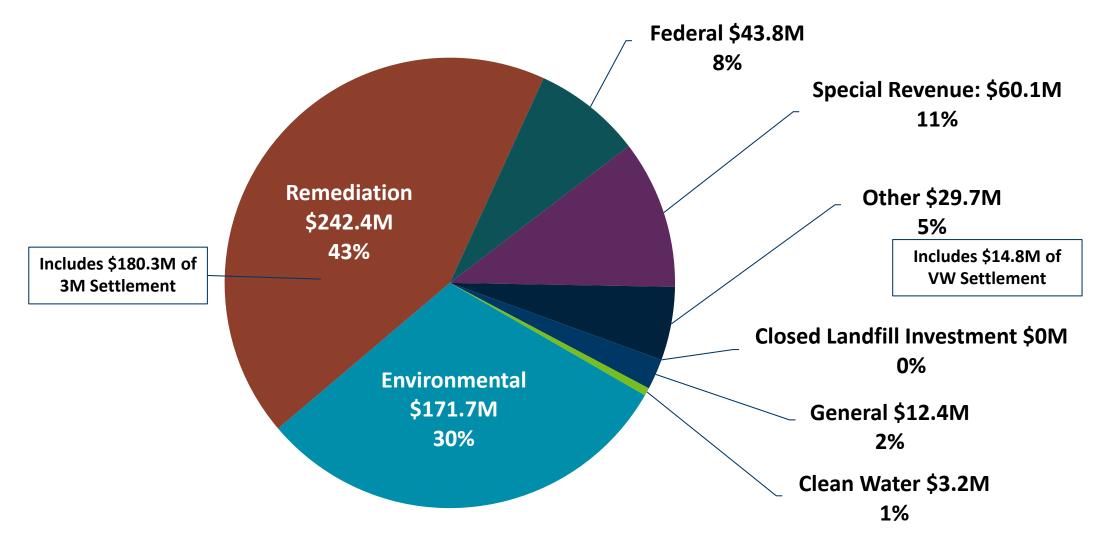
## Base Budget



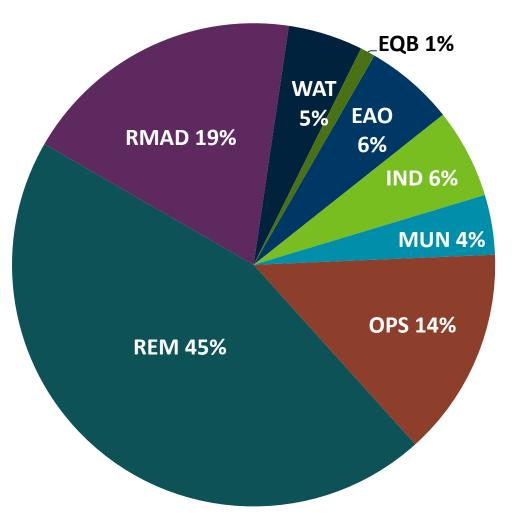
### FY 2022-2023 Governor's Recommendations

	FY 22 Base	Transfers & Loans	Change Items	Gov Rec
General	12.4		5.1	17.5
Clean Water	3.2		41.6	44.8
Environmental	171.7	2.3	4.5	178.5
Remediation	242.4	.5	12.6	255.5
Federal	43.8			43.8
Special Revenue	60.1	.2	.1	60.4
Closed Landfill Investment	0.0		5.6	5.6
Other	<u>29.7</u>	<u>7.6</u>	<u>1.8</u>	<u>39.1</u>
TOTAL	\$563.3	\$10.6	\$71.3	\$645.2
FTE	793.3		110.8	904.1

## By Fund FY 2022-23 Base Budget: \$563.3M

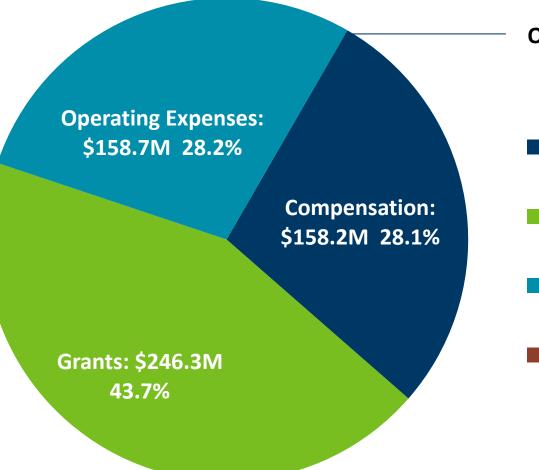


## By Division FY 2022-23 Base Budget: \$563.3M



- **Environmental Analysis and Outcomes Division: \$33.4M 6%**
- Industrial Division: \$36.1M 6%
- Municipal Division: \$22.4M 4%
- Operations Division: \$81.6M 14%
- Remediation Division: \$251.4M 45%
- Resource Management and Assistance Division: \$104.9M 19%
- Watershed Division: \$30.9M 5%
- Environmental Quality Board: \$2.6M 1%

## By Category FY 2022-23 Base Budget: \$563.3M



Other Financial Transactions: \$0.1M 0%

**Compensation:** \$158.2M 28.1%

Grants: \$246.3M 43.7%

Operating Expenses: \$158.7M 28.2%

Other Financial Transactions: \$0.1M 0%

Governor's Budget Recommendations FY 2022 -2023 Biennial Budget

## Change items



## **Change Items by Category**

	FTE	Amount \$(000)
Legacy Clean Water Fund	94.8	41,594
PFAS	1.0	1,600
Compliance Assistance	3.0	948
Extreme Weather & Climate	1.0	2,964
Enhance Effectiveness	11.0	3,662
Maintain Capability	0	20,498
Policy w/Minor Fiscal Impact	0	0
TOTAL	110.8	\$71,266

#### **Clean Water Fund**

Budget Initiative	Amount \$(000)
CWF River and Lake Monitoring and Assessment	14,432
CWF Watershed Restoration and Protection Strategies	13,208
CWF Groundwater Assessment	1,900
CWF Enhanced County Inspections/SSTS Corrective Actions	5,324
CWF Great Lakes Restoration Project	1,500
CWF Accelerated Imp. of Municipal Separate Storm Sewer System Permit Requirements	400
CWF NPDES Wastewater/Stormwater TMDL Implementation	1,800
CWF Chloride Reduction Program	520
CWF Clean Water Council	550
CWF We Are Water MN	560
CWF National Park Water Quality Protection Program	1,400
TOTAL	<b>\$41,594</b> <sub>12</sub>

## Keeping PFAS out of our drinking water and environment

Budget Initiative	Fund	Amount \$(000)
PFAS Inventory Pilot	EF	700
PFAS Source Evaluation	EF	500
PFAS Water Monitoring	EF	400
TOTAL		\$1,600

#### Protecting Minnesotans from air pollution

Budget Initiative	Fund	Amount \$(000)
<b>Compliance Assistance for Businesses</b>	EF	768
New Air Monitoring Equipment	EF	180
TOTAL		\$948

#### Preparing Minnesota for extreme weather

Budget Initiative	Fund	Amount \$(000)
<b>Climate Adaptation and Resiliency Grants</b>	GF	\$2,964

#### **Enhance Effectiveness**

Budget Initiative	Fund	Amount \$(000)
Accelerated Online Services	EF	600
Records Mgmt. Support for Contaminated Site Reassessments	RF	360
Landfill Responsibility		1,840
Superfund Program Capacity	RF	512
St. Louis River Mercury TMDL	EF	350
<b>Tribal Access to Rural Recycling Grants</b>	EF	0
TOTAL		\$3,662

#### Maintain Capability

Budget Initiative	Fund	Amount \$(000)
Petrofund Sunset Date Repeal	Petro	11,664
Use of Closed Landfill Investment Fund	CLIF	5,600
Air Appropriations Increase	EF	954
General Fund Operating Increase	GF	152
Rail Preparedness Coordinator	Transfer	128
Legal Costs	Transfer	2,000
Internal Funding Realignment		0
TOTAL		\$20,948

## **Biennial comparison**

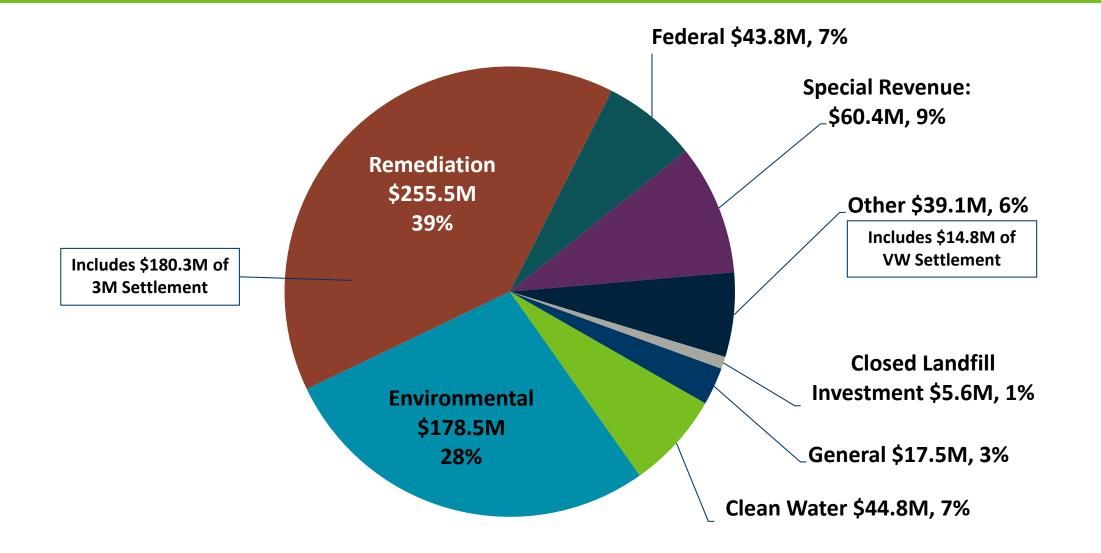
		Recommended		Change
	FY2021	FY2022-2023	as \$	as %
General	14.1	17.5	3.4	24.1%
Clean Water	46.0	44.8	(1.2)	(2.6%)
Environmental	175.2	178.5	3.3	1.9%
Remediation	149.6	255.5	105.9	70.8%
Federal	47.2	43.8	(3.4)	(7.2)%
Special Revenue	62.3	60.4	(1.9)	(3.0)%
Closed Landfill Investment	1.6	5.6	4.0	++%
Other	<u>43.3</u>	<u>39.1</u>	<u>(4.2)</u>	<u>(9.7)%</u>
ΤΟΤΑ	L \$539.3	\$645.2	\$105.9	19.6%

Governor's Budget Recommendations FY 2022 -2023 Biennial Budget

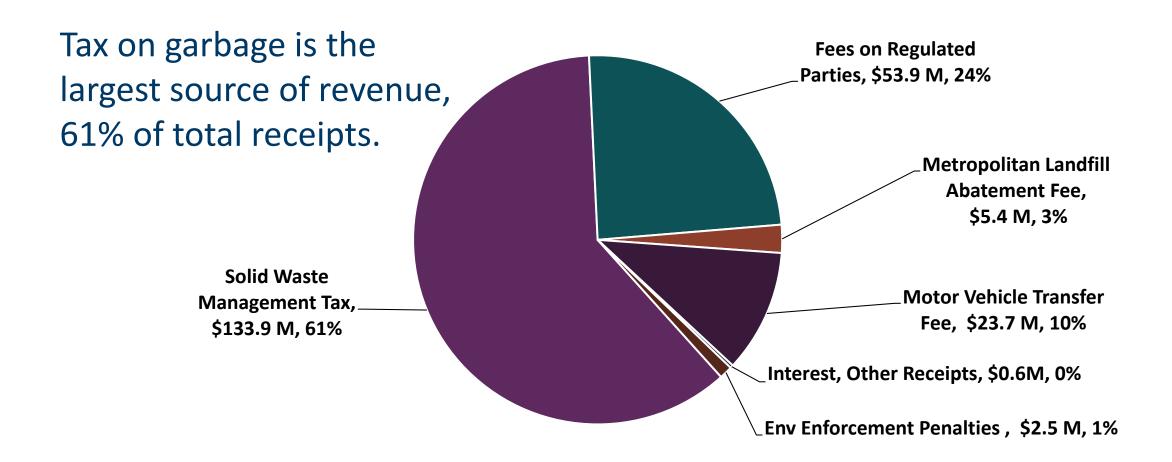
## Fund source and use



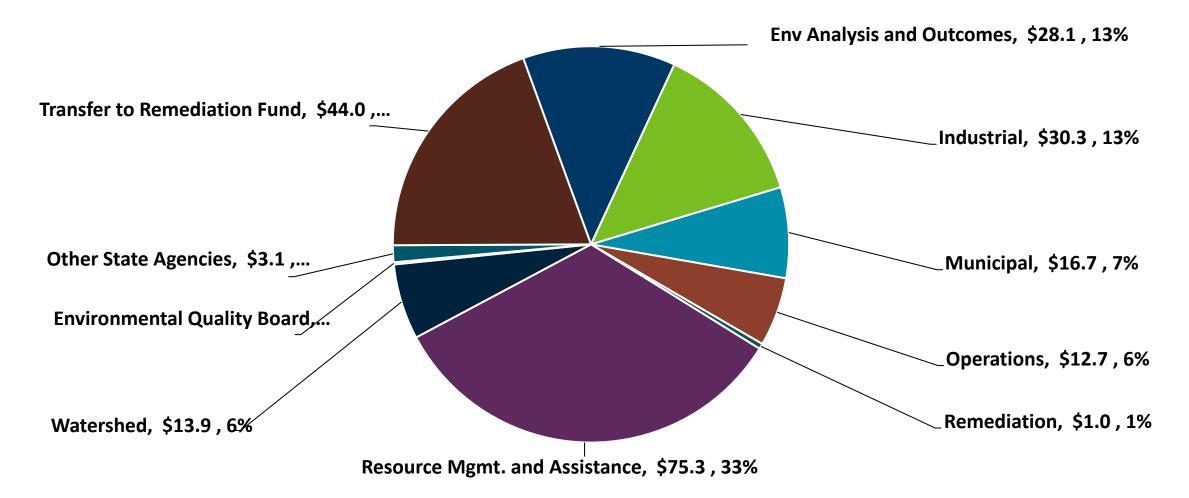
### FY22-23 Recommended Budget by Fund: \$645.2M



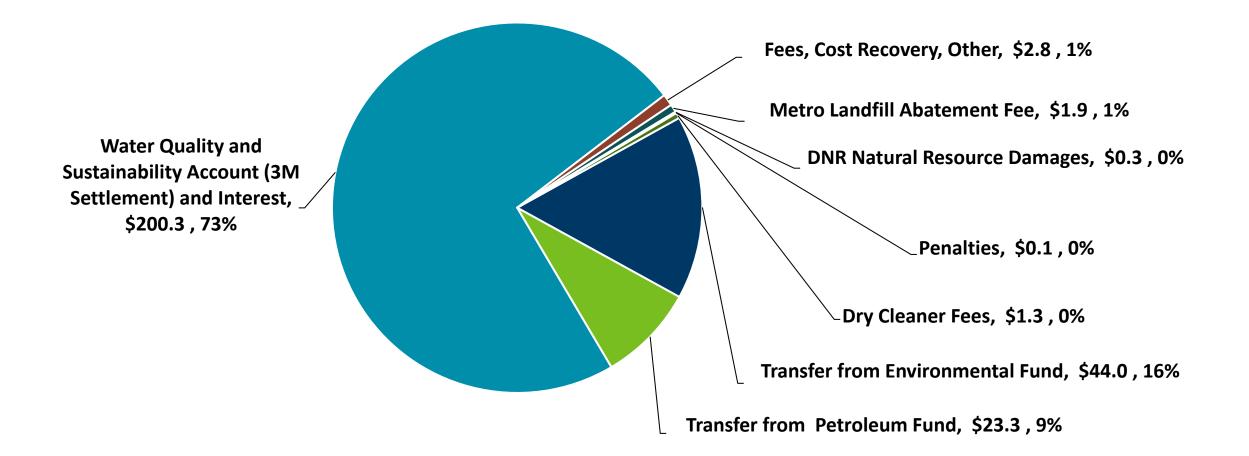
## FY 22-23 Environment Fund Receipts: \$219.8M



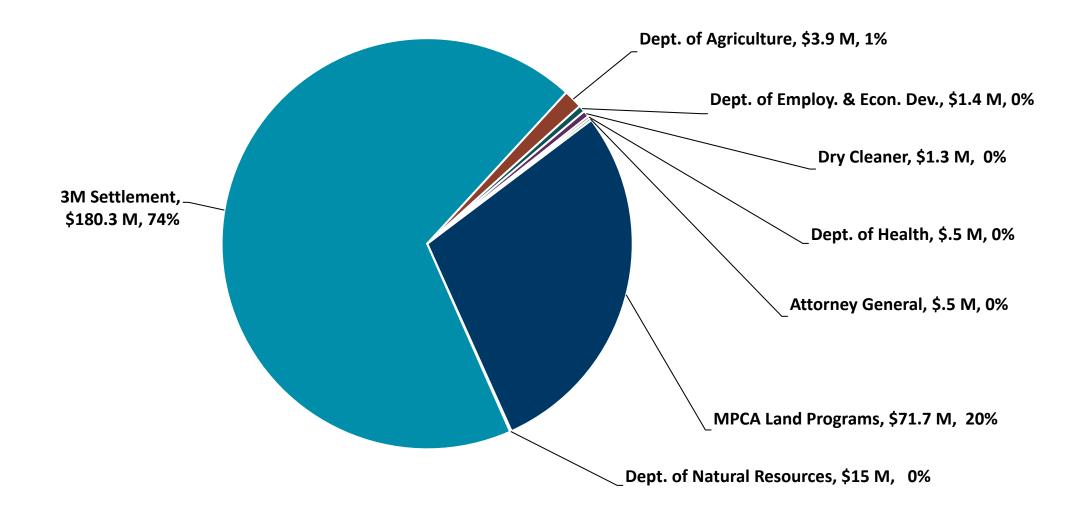
## FY 22-23 Environmental Fund Expenditures: \$225.5M



### FY 22-23 Remediation Fund Receipts: \$274M



### FY 22-23 Remediation Fund Expenditures: \$263.4M





#### **COVID-19 RECOVERY BUDGET**

## **Environmental Quality Board**

Katie Pratt, Executive Director



#### 

#### **Environmental Quality Board**

#### Board

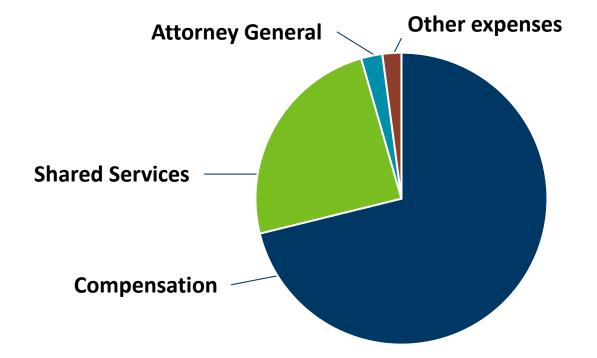
- Nine State Agency Leaders
- Eight Public Members
- Chair: MPCA Commissioner

#### Staff Team

- Executive director
- Eight staff

### Recommended Budget:

- General Fund \$2.162 M
- Environmental Fund \$0.386 M
- Total \$2.548 M



Authority: 116C, 116D, 116G, 103A/103B

### MINNESOTA ENVIRONMENTAL QUALITY BOARD



#### Environmental Review Program

Transparent

Accountable

Efficient



#### Interagency Coordination

Innovative Policy Development

**Emerging Issues** 

**Trusted Partner** 



### Public Engagement

Engagement in policy conversations

Diverse and underrepresented groups

27

#### 2022-2023 Work Plan

#### MINNESOTA ENVIRONMENTAL QUALITY BOARD



Environmental Review projects interactive map and searchable database



Integrating climate information into environmental review







2020 State Water Plan implementation



Emerald ash borer



Solar on closed landfills



Climate change engagement (E.O. 19-37)





#### **COVID-19 RECOVERY BUDGET**



## **Minnesota Pollution Control Agency**

